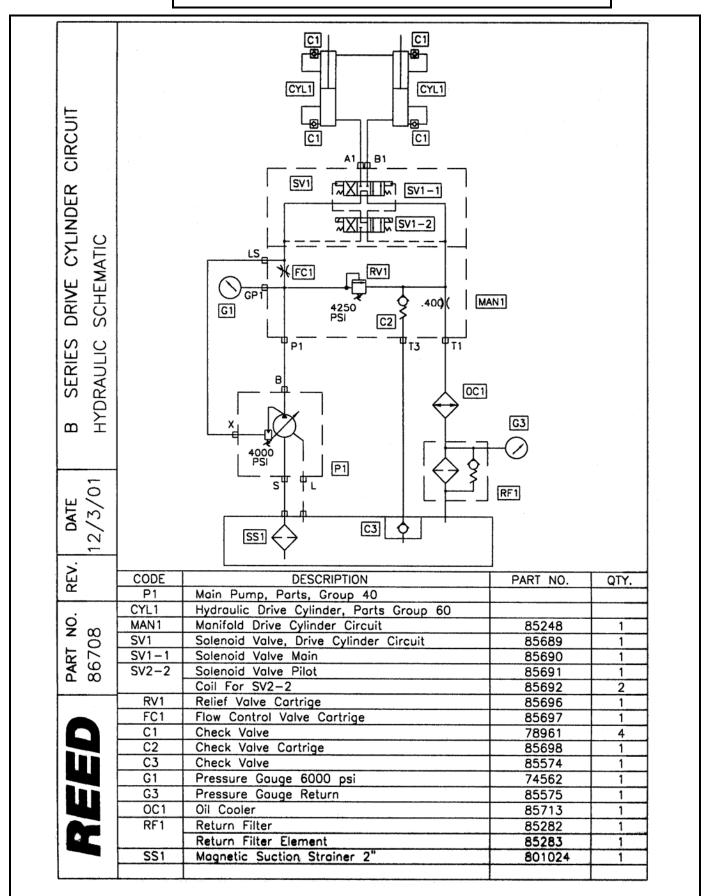


TRAILER MOUNTED PUMP 02 MODEL B50 DRIVE CYLINDER CIRCUIT HYDRAULIC COMPONENTS & SCHEMATIC

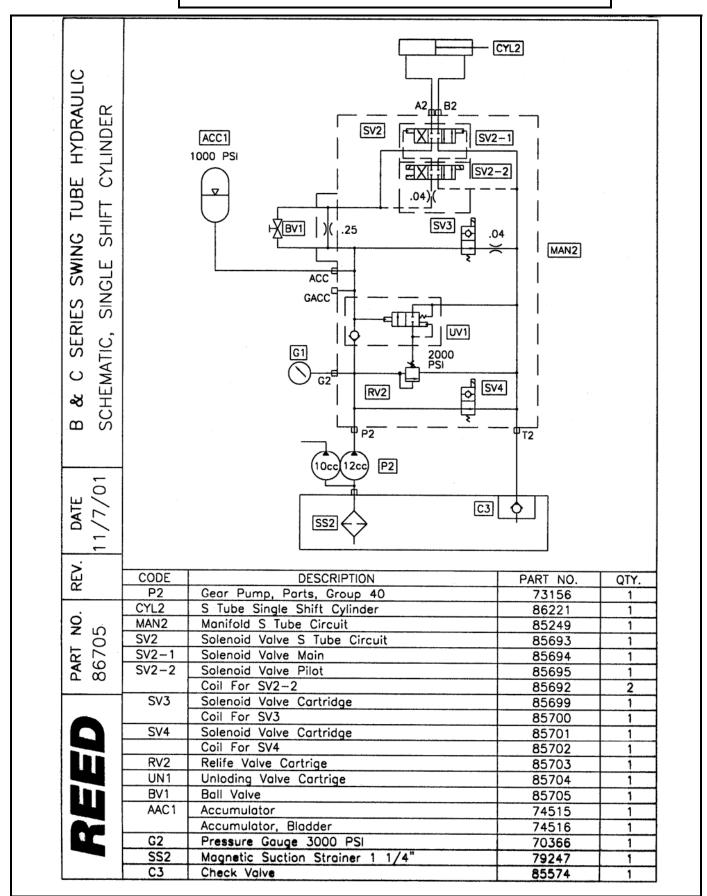
SCMTC





TRAILER MOUNTED PUMP 02 MODEL B50 SINGLE SHIFT SWING TUBE CIRCUIT HYDRAULIC COMPONENTS & SCHEMATIC

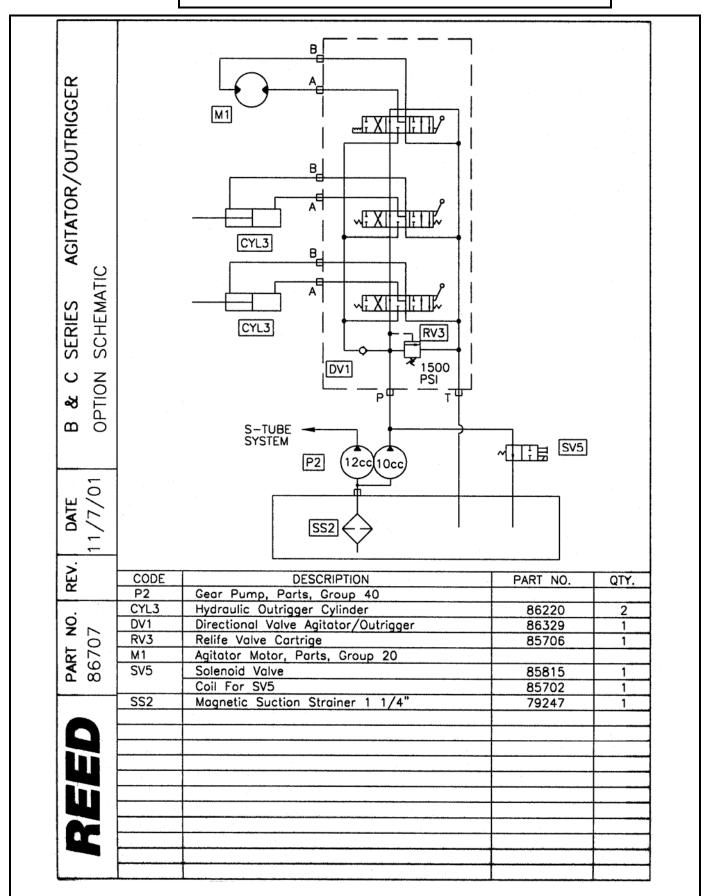
SCMTC





TRAILER MOUNTED PUMP 02 MODEL B50 DUAL SHIFT SWING TUBE CIRCUIT HYDRAULIC COMPONENTS & SCHEMATIC

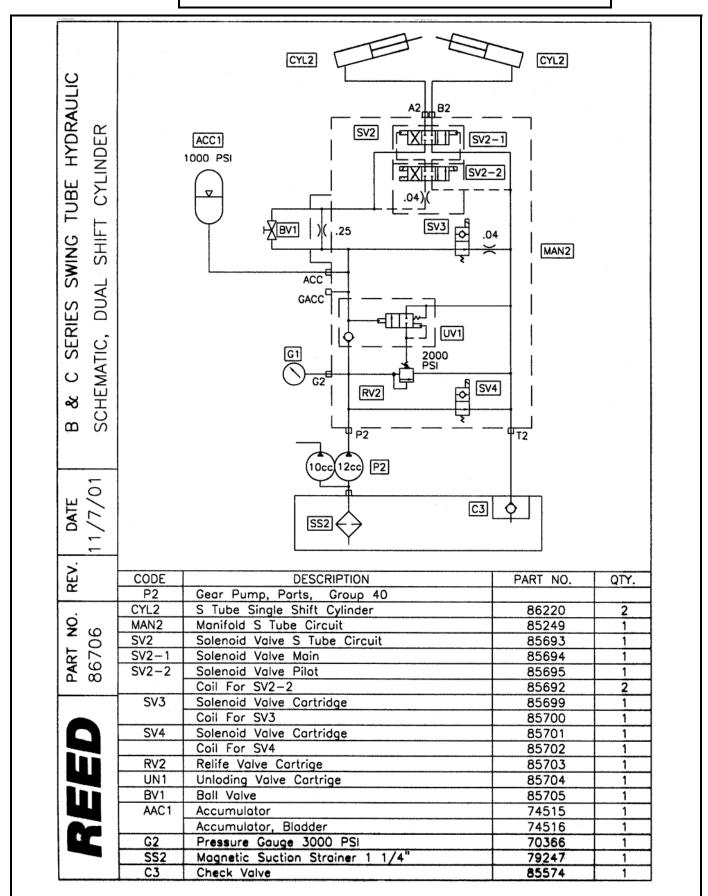
SCMTC





TRAILER MOUNTED PUMP 02 MODEL B50 AGITATOR / OUTRIGGER OPTION CIRCUIT HYDRAULIC COMPONENTS & SCHEMATIC

SCMTC





TRAILER MOUNTED PUMP 02 MODEL B50 HYDRAULIC HOSE KIT

SCMTC

PAGE 05

HOSE KIT 86365

Part No.	End #1	End #2
85666-001	Main Pump "P"	Cylinder Manifold "P1"
85666-001	Cylinder Bulkhead "A"	Cylinder "A"
85666-006	Cylinder Bulkhead "B"	Cylinder "B"
85659-001	Main pump load sense	Cylinder Manifold "LS"
85657-005	Main pump case drain	Tank return
85654-001	Cylinder Maniflod "T1"	Oil Cooler "IN"
85654-001	Oil Cooler "OUT"	Return Filter Bulkhead
85659-002	Check Loop	
85663-002	Tank Suction	Tandem Pump "S"
85657-002	Tandem Pump 12cc"P"	S-Tube Manifold "P2"
85667-001	S-Tube Manifold "ACC"	Acumulator
85657-002	Bulkhead "A"	Left shift cylinder bore side
85657-002	Bulkhead "B"	Right shift cylinder bore side
85657-003	Tandem Pump 10cc"P"	Bulkhead Tee "P"
85657-002	Bulkhead Tee "P"	Bypass Valve "1"
85657-016	Bulkhead "T"	Bulkhead "P"
85657-004	Bulkhead "T"	Cylinder Manifold "T1"

SUCTION HOSES - POWER TRAIN

Part No.	End #1	End #2
85660-001	Tank Suction	Main Pump "S"
85661-001	Tank Suction	Main Pump "S"
85662-001	Tank Suction	Main Pump "S"

FUEL HOSES - 86344 FUEL GROUP

Part No.	End #1	End #2
85669-001	Fuel Tank Suction	Fuel Filter "IN"
85669-005	Fuel Filter "OUT"	Engine
74716	Engine	Fuel Tank Return

CONTROL VALVE GROUP - 86329

Part No.	End #1	End #2
85657-016	Bulkhead "P"	Agitator Valve "P"
85658-011	Agitator Valve "A"	Agitator Motor "A"
85658-010	Agitator Valve "B"	Agitator Motor "B"

HYD OUTRIGGER GROUP - 86334

Part No.	End #1	End #2
85659-010	O/R Valve "A"	RH Outrigger Bore
85659-010	O/R Valve "B"	RH Outrigger Rod
85659-010	O/R Valve Tube "A"	LH Outrigger Bore
85659-010	O/R Valve Tube "B"	LH Outrigger Rod

WATER PUMP - 86400

	7.7.2.1.1 0 00.100			
Part No.	End #1	End #2		
85657-021	Agitator Valve "PB"	Bulkhead "P"		
85657-023	Bulkhead "P"	Water Valve "P		
85657-023	Water Valve "T"	Tank		
85658-002	Water Valve "B"	Motor "A"		
85658-002	Water Valve "A"	Motor "B"		
85657-022	Water Relief	Water Suction		



TRAILER MOUNTED PUMP 02 MODEL B50 ELECTRICAL COMPONENTS (1 OF 2)

SCMTC

Code	Description	Part No.	Qty	Location	
	SWITCHES				
	OWNONED				
1S1	Key Switch	71154	1	Control Panel	
282	Toggle Switch, Horn	85347	1	Control Panel	
3S3	Toggle Switch, Local/Remote	78563	1	Control Panel	
354	Toggle Switch, Pump On/Reverse	72003	1	Control Panel	
385	Toggle Switch, Test A/B	85346	1	Control Panel	
3S6	E-Stop Switch	85342	1	Control Panel	
	Contact Block, 1NC for 3S6	85343	1	Control Panel	
3S7	E-Stop Switch	85342	1	Remote Control	
	Contact Block, 1NC for 3S7	85343	1	Remote Control	
3S8	Toggle Switch, Horn	85347	1	Remote Control	
389	Toggle Switch, Pump On/Reverse	72003	1	Remote Control	
	RELAYS				
1K1	Relay, Engine Start	85348	1	Engine	
	LIGHTS				
1L1	Light, Green, Control On	85355	1	Control Panel	
1L2	Light, Red, Oil Temperature	73775	1	Control Panel	
1L3	Light, Red, Coolant Level	73775	11	Control Panel	
1L4	Light, Red, Oil Pressure	73775	1	Control Panel	
1L5	Light, Red, Alternator	73775	1	Control Panel	
	Bulb for IL2, 1L3, 1L4, 1L5	72022	4	Control Panel	
2L6	Bulb, E-Stop	85344	1	Control Panel	
2L7	Light, Green, Local	85355	1	Control Panel	
3L8	Light, Yellow, Remote	85356	1	Control Panel	
3L9	Light, Green, Pump On	85355	1	Control Panel	
3L10	Light, Green, Reverse	85355	1	Control Panel	
3L11	Bulb, E-Stop	85344	1	Remote Control	
3L12	Light, Green, Pump On	85355	1	Remote Control	
	GAUGES				
1G1	Hour Meter	74240	1	Control Panel	
1G2	Tachometer	78687	1	Control Panel	
1G3	Coolant Temperature Gauge	78203	1	Control Panel	



TRAILER MOUNTED PUMP 02 MODEL B50 ELECTRICAL COMPONENTS (2 OF 2)

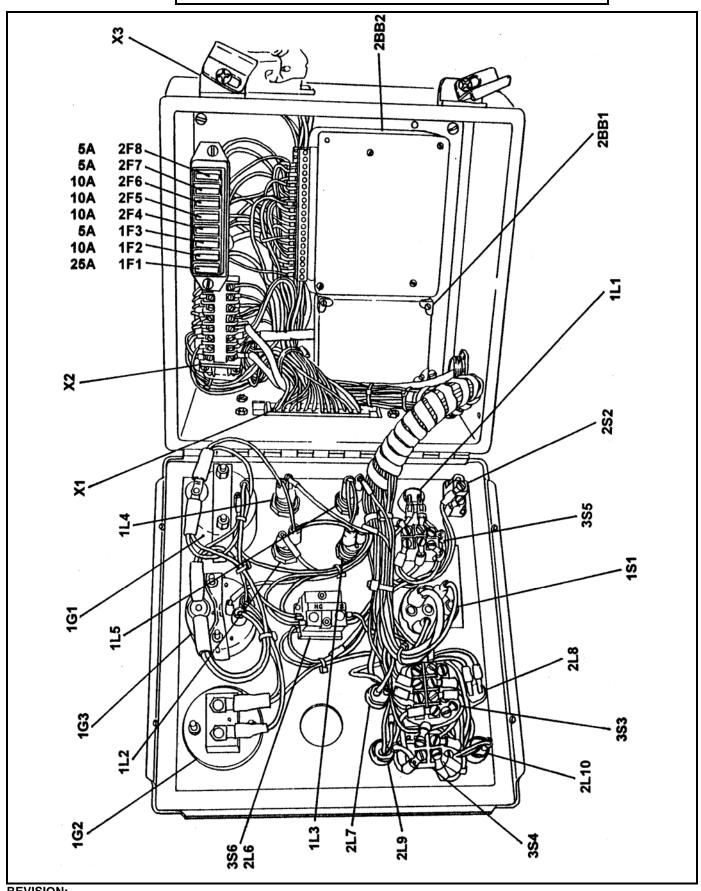
SCMTC

Code	Description	Part No.	Qty	Location	
	FUSES				
1F1	Fuse, 25A	800447	11	Control Panel	
1F2	Fuse, 15A	90391	1	Control Panel	
1F3	Fuse, 5A	90392	1	Control Panel	
2F4	Fuse, 10A	800449	11	Control Panel	
2F5	Fuse, 10A	800449	1	Control Panel	
2F6	Fuse, 5A	90392	1	Control Panel	
2F7	Fuse, 5A	90392	1	Control Panel	
2F8	Fuse, 10A	800449	11	Control Panel	
	Fuse Block, 8 Way	85354	1	Control Panel	
	SOLENOID VALVE COILS				
1Y1	Coil, Fuel Solenoid	Deutz	1	Engine	
1Y2	Coil, Accumulator Bypass	85700	1	S-Tube Manifold	
1Y3	Coil, S-Tube Bypass	85702	1	S-Tube Manifold	
1Y4	Coil, Agitator Bypass	73184	1	Hyd. Tank	
2Y5	Coil, Cylinder "B"	85692	1	S-Tube Manifold	
2Y6	Coil, Cylinder "A"	85692	1	S-Tube Manifold	
2Y7	Coil, S-Tube Shift "A"	85692	1	Pump Manifold	
2Y8	Coil, S-Tube Shift "B"	85692	1	Pump Manifold	
	Plugs for 1Y2 thru 2Y8	74597	7	Manifolds	
	MISCELLANEOUS				
	MISCELLANEOUS				
2BB1	Black Box, Pump Control	85334	1	Control Box	
2BB2	Black Box, E-Stop Logic	85596	1	Control Box	
2P1	Proximity Switch, Cyl "B"	77998	1	Water Box	
2P2	Proximity Switch, Cyl "A"	77998	1	Water Box	
2H1	Horn	800347	1	Control Box	
3R1	Resistor, 100 Ohm	72777	1	Remote Control	
	CONNECTORS				
V4	0	70000		Control Post	
X1	Connector Insert, 24 Pin, Female	78696	1	Control Box	<u> </u>
X1	Connector Base	78697	1	Control Box	
X1	Connector Insert, 24 Pin, Male	78695	1	Harness	
X1	Connector Hood	800424	1 0	Harness	
X2	Terminal Block	72820	8	Control Box	
X3	Connector Insert, 10 Pin, Female	79963	1	Control Box	
X3	Connector Base	79965	1	Control Box	
X3	Connector Insert, 10 Pin, Male	79964	1	Remote Control	
X3	Connector Hood	79966	1	Remote Control	
X4	Connector, Engine, White	72926	1	Harness	
X5	Connector, Engine, Yellow	76902	1	Harness	



TRAILER MOUNTED PUMP 02 MODEL B50 **CONTROL BOX ELECTRICAL COMPONENTS**

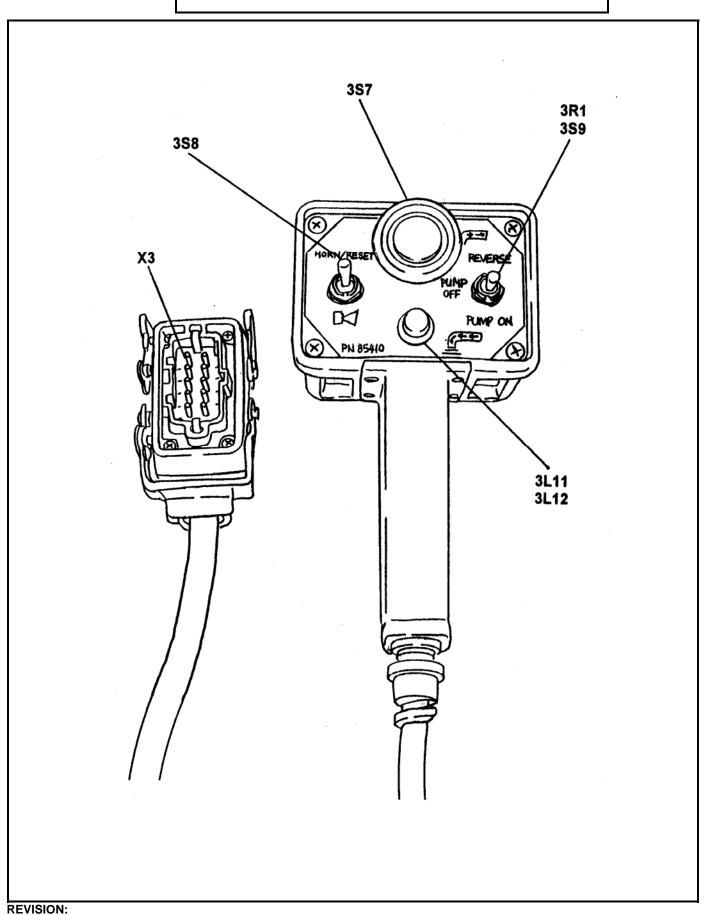
SCMTC





TRAILER MOUNTED PUMP 02 MODEL B50 CABLE REMOTE CONTROL ELECTRICAL COMPONENTS

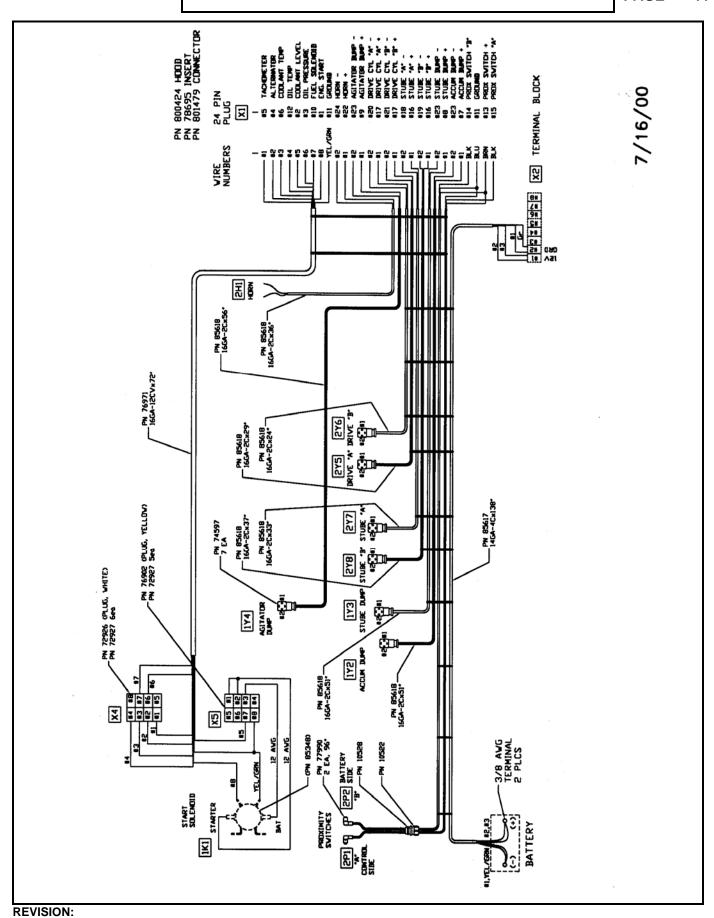
SCMTC





TRAILER MOUNTED PUMP 02 MODEL B50 ENGINE WIRING HARNESS

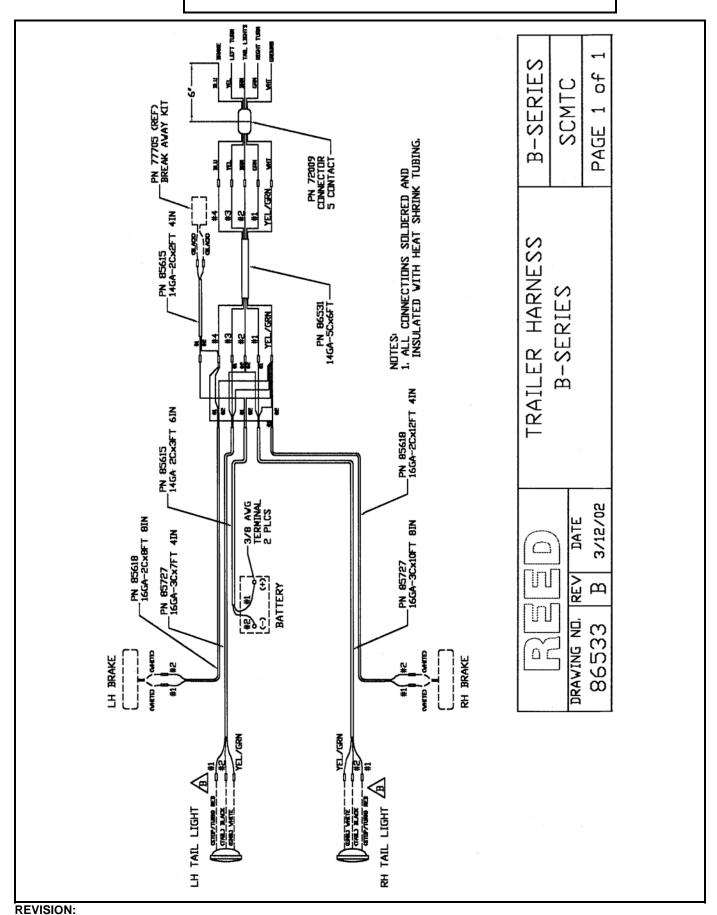
SCMTC





TRAILER MOUNTED PUMP 02 MODEL B50 TRAILER WIRING HARNESS

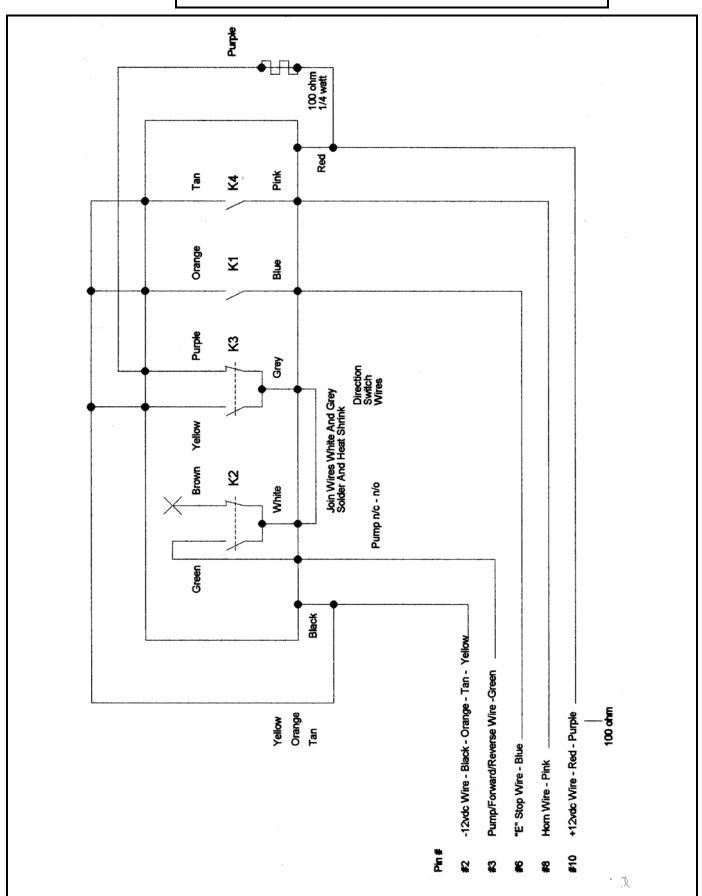
SCMTC





TRAILER MOUNTED PUMP 02 MODEL B50 RADIO REMOTE CONTROL OPTION ELECTRICAL SCHEMATIC

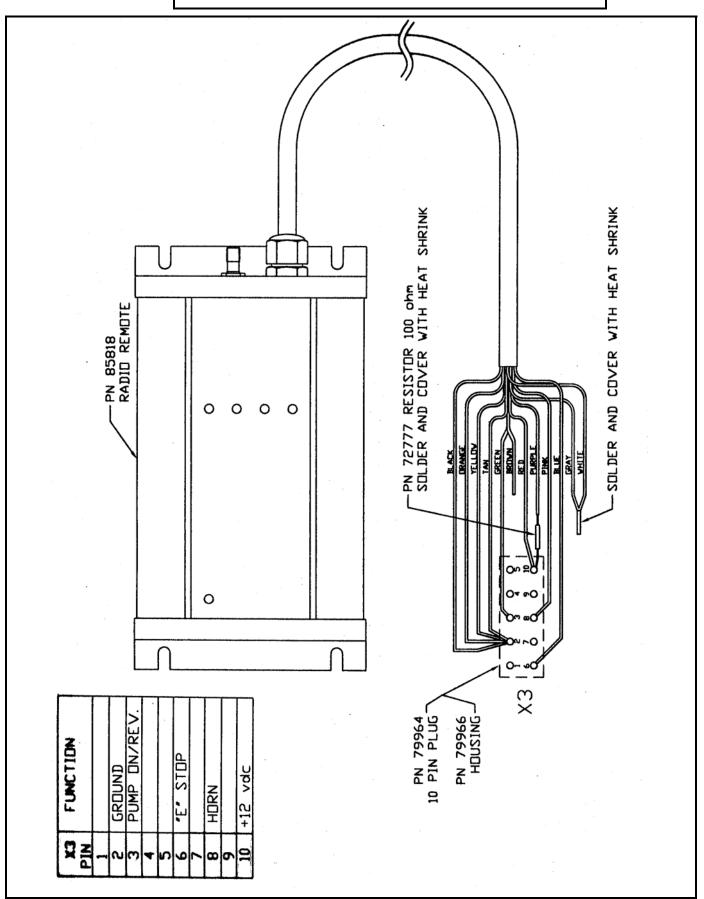
SCMTC





TRAILER MOUNTED PUMP 02 MODEL B50 RADIO REMOTE CONTROL OPTION WIRING DIAGRAM

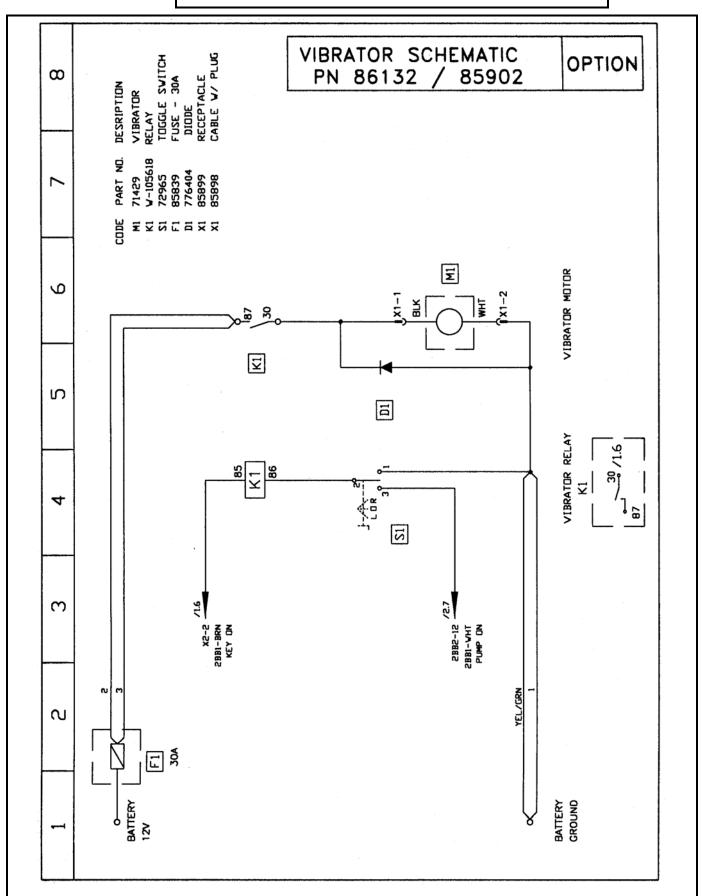
OPER.





TRAILER MOUNTED PUMP 02 MODEL B50 HOPPER VIBRATOR OPTION ELECTRICAL SCHEMATIC

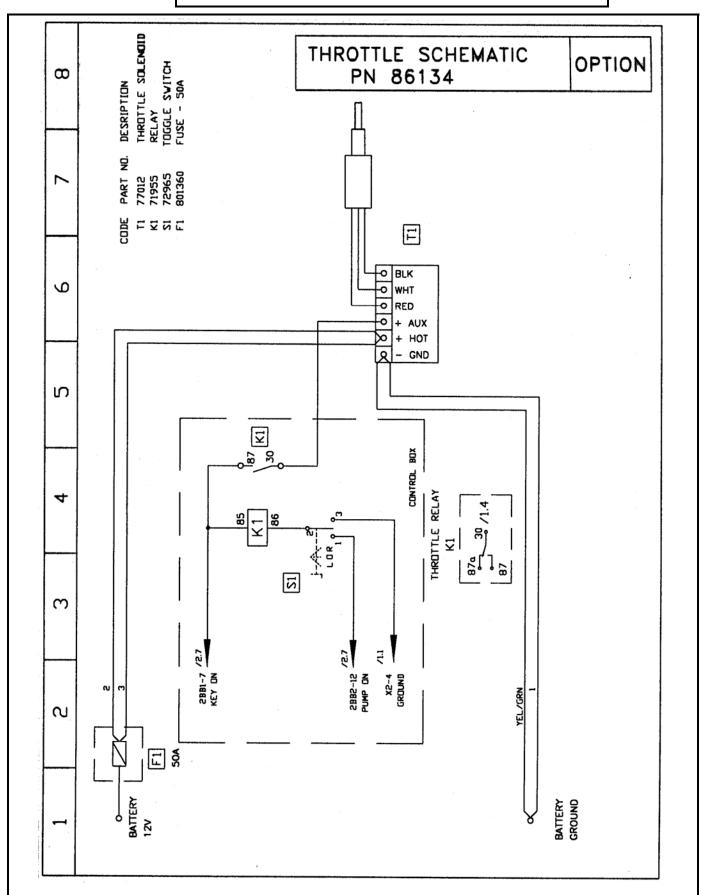
OPER.





TRAILER MOUNTED PUMP 02 MODEL B50 ENGINE THROTTLE OPTION ELECTRICAL SCHEMATIC

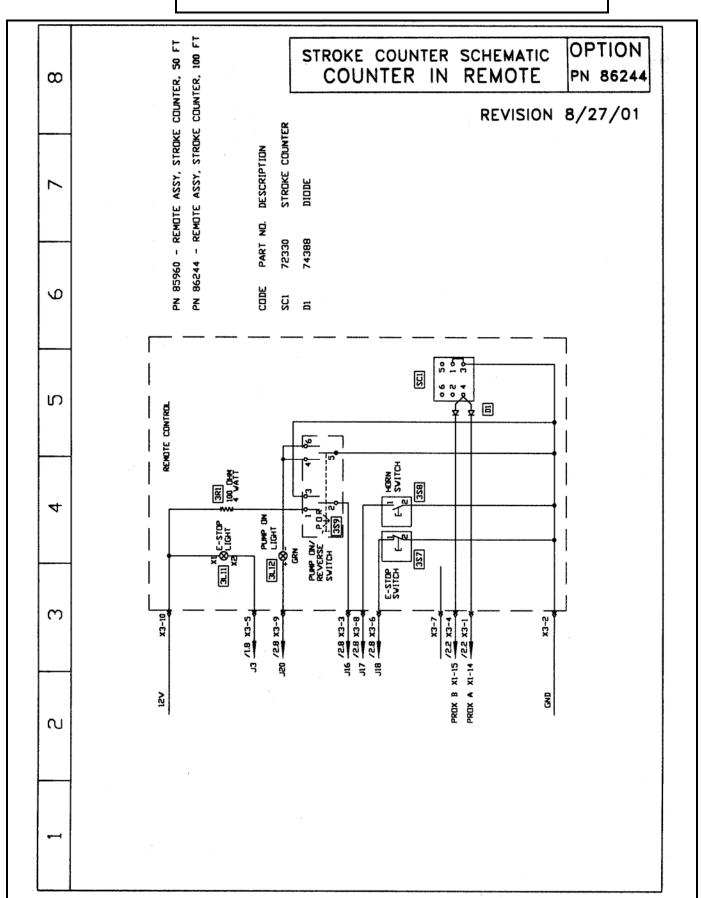
OPER.





TRAILER MOUNTED PUMP 02 MODEL B50 STROKE COUNTER OPTION ELECTRICAL SCHEMATIC

OPER.





TRAILER MOUNTED PUMP MODEL B50 ELECTRICAL SCHEMATIC

SCMTC

