

TRAILER MOUNTED PUMP MODEL B20 SCHEMATICS SECTION

FIGURE 00 PAGE 00

REED TRAILER MOUNTED CONCRETE PUMP MODEL **B20 ILLUSTRATED PARTS MANUAL: SCHEMATICS SECTION** CONTAINS THE FOLLOWING FIGURES:

FIGURE01DRIVE CYLINDER CIRCUITFIGURE02SINGLE SHIFT SWING TUBE CIRCUITFIGURE03DUAL SHIFT SWING TUBE CIRCUITFIGURE04AGITATOR/OUTRIGGERS OPTIONS CIRCUITFIGURE05HYDRAULUC HOSE KIT

TABLE OF CONTENTS

FIGURE 05 HYDRAULIC HOSE KIT

REED

FIGURE

00

- FIGURE 06 ELECTRICAL COMPONENTS-CONTROL PANEL
- FIGURE 07 ELECTRICAL COMPONENTS-CABLE REMOTE CONTROL
- FIGURE 08 ENGINE WIRING HARNESS
- FIGURE 09 TRAILER WIRING HARNESS
- FIGURE 10 PN 87346-2 MAIN CONTROL BOX DATA
- FIGURE 11 PN 87425-2 MAIN CONTROL BOX SCHEMATIC
- FIGURE 12 PN 87347-1 PENDANT CONTROL BOX DATA & SCHEMATIC
- FIGURE 13 CONTROL PANEL MOD. FOR STROKE COUNTER-OPTION
- FIGURE 14 DOCUMENT-TRANSMITTER RF I.D. TEACH PROCEDURE



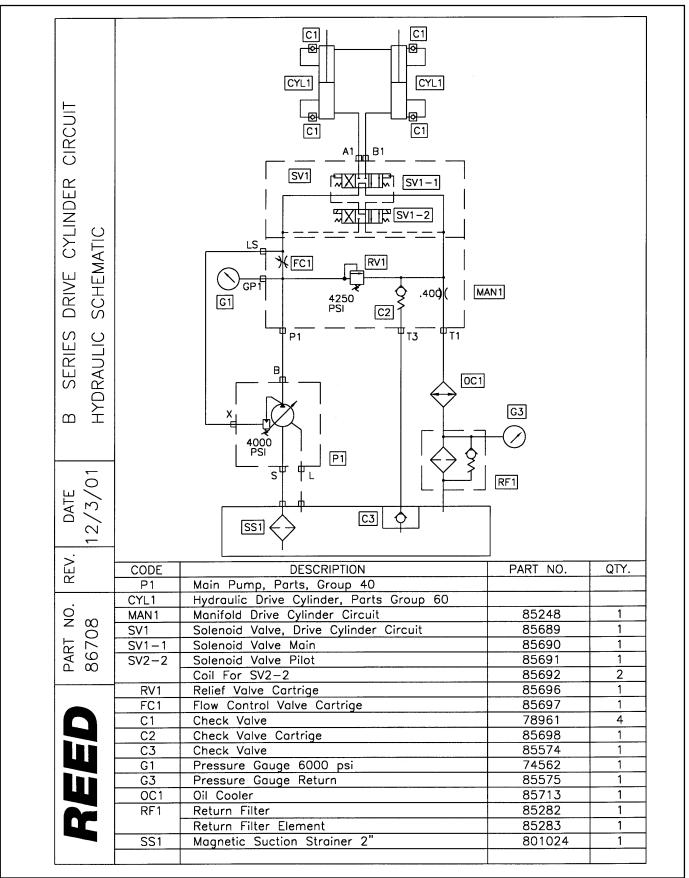


TRAILER MOUNTED PUMP MODEL *B20* DRIVE CYLINDER CIRCUIT HYDRAULIC COMPONENTS & SCHEMATIC

FIGURE 01

SCMTC

FIGURE 01 PAGE 01

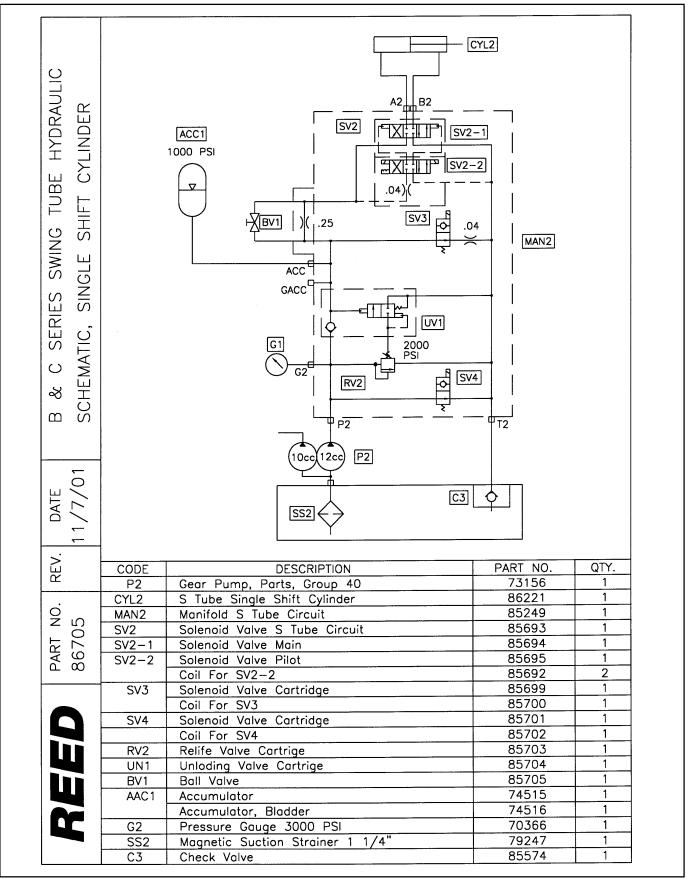




TRAILER MOUNTED PUMP MODEL *B20* SINGLE SHIFT SWING TUBE CIRCUIT HYDRAULIC COMPONENTS & SCHEMATIC

FIGURE 02 PAGE 02

SCMTC

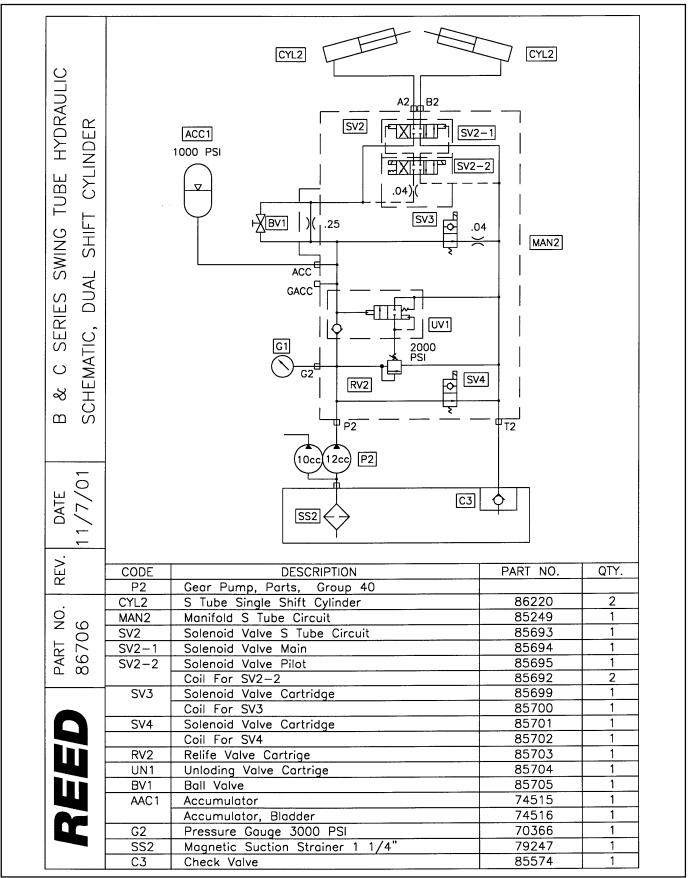




TRAILER MOUNTED PUMP MODEL *B20* DUAL SHIFT SWING TUBE CIRCUIT HYDRAULIC COMPONENTS & SCHEMATIC

SCMTC

FIGURE 03 PAGE 03



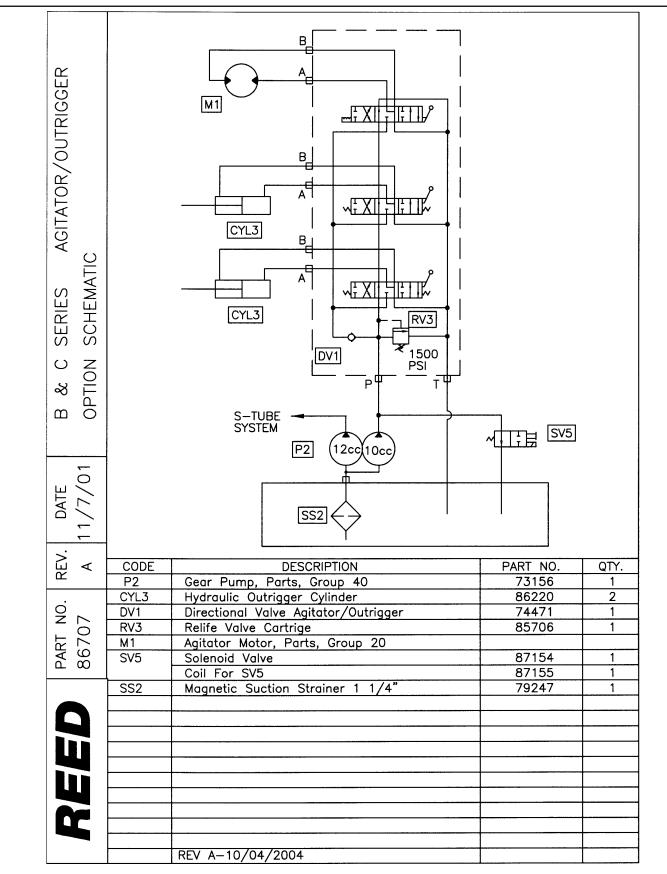
REVISION:



TRAILER MOUNTED PUMP MODEL *B20* AGITATOR / OUTRIGGER OPTION CIRCUIT HYDRAULIC COMPONENTS & SCHEMATIC

FIGURE 04 PAGE 04

SCMTC



REVISION:



TRAILER MOUNTED PUMP MODEL *B20* HYDRAULIC HOSE KIT

FIGURE 05 PAGE 05

HOSE KIT 87797	P . 1 4/4						
Part No.	End #1						
85666-001							
85666-006							
85666-013							
85667-001							
85654-016							
85657-002							
85657-002							
85657-002							
85657-033							
85657-004							
85654-021							
85657-016							
85664-011							
85657-001							
85660-004							
85659-001							
85657-030							
85659-002							
85659-002							
85659-002							
85659-002							
SUCTION HOSES - P Part No.	End #1 Tank Suction						
	End #1						
Part No.	End #1 Tank Suction Tank Suction Tank Suction						
Part No. FUEL HOSES - 85363	End #1 Tank Suction Tank Suction Tank Suction B FUEL TANK ASSY						
Part No.	End #1 Tank Suction Tank Suction Tank Suction 3 FUEL TANK ASSY End #1						
Part No. FUEL HOSES - 85363	End #1 Tank Suction Tank Suction Tank Suction FUEL TANK ASSY End #1 Fuel Tank Suction						
Part No. FUEL HOSES - 85363	End #1 Tank Suction Tank Suction Tank Suction 3 FUEL TANK ASSY End #1						
Part No. FUEL HOSES - 85363 Part No. 74716	End #1 Tank Suction Tank Suction Tank Suction FUEL TANK ASSY End #1 Fuel Tank Suction Fuel Filter "OUT" Engine						
Part No. FUEL HOSES - 85363 Part No. 74716	End #1 Tank Suction Tank Suction Tank Suction B FUEL TANK ASSY End #1 Fuel Tank Suction Fuel Tank Suction Fuel Filter "OUT" Engine ROUP - 86329 End #1						
Part No. FUEL HOSES - 85363 Part No. 74716 CONTROL VALVE G	End #1 Tank Suction Tank Suction Tank Suction FUEL TANK ASSY End #1 Fuel Tank Suction Fuel Tank Suction Fuel Filter "OUT" Engine						
Part No. FUEL HOSES - 85363 Part No. 74716 CONTROL VALVE GI Part No.	End #1 Tank Suction Tank Suction Tank Suction B FUEL TANK ASSY End #1 Fuel Tank Suction Fuel Tank Suction Fuel Filter "OUT" Engine ROUP - 86329 End #1						
Part No. FUEL HOSES - 85363 Part No. 74716 CONTROL VALVE GI Part No. 85657-016	End #1 Tank Suction Tank Suction Tank Suction BFUEL TANK ASSY End #1 Fuel Tank Suction Fuel Tank Suction Fuel Filter "OUT" Engine ROUP - 86329 End #1 Bulkhead "P"						
Part No. FUEL HOSES - 85363 Part No. 74716 CONTROL VALVE GI Part No. 85657-016 85658-011 85658-010	End #1 Tank Suction Tank Suction Tank Suction Tank Suction FUEL TANK ASSY End #1 Fuel Tank Suction Fuel Tank Suction Fuel Filter "OUT" Engine ROUP - 86329 End #1 Bulkhead "P" Agitator Valve "A" Agitator Valve "B"						
Part No. FUEL HOSES - 85363 Part No. 74716 CONTROL VALVE GI Part No. 85658-011 85658-010	End #1 Tank Suction Tank Suction Tank Suction Tank Suction FUEL TANK ASSY End #1 Fuel Tank Suction Fuel Tank Suction Fuel Filter "OUT" Engine ROUP - 86329 End #1 Bulkhead "P" Agitator Valve "A" Agitator Valve "B"						
Part No. FUEL HOSES - 85363 Part No. 74716 CONTROL VALVE GI Part No. 85657-016 85658-011 85658-010 HYD OUTRIGGER GF	End #1 Tank Suction Tank Suction Tank Suction Tank Suction BFUEL TANK ASSY End #1 Fuel Tank Suction Fuel Tank Suction Fuel Filter "OUT" Engine ROUP - 86329 End #1 Bulkhead "P" Agitator Valve "A" Agitator Valve "B"						
FUEL HOSES - 85363 Part No. 74716 CONTROL VALVE GI Part No. 85657-016 85658-011 85658-010 HYD OUTRIGGER GI Part No.	End #1 Tank Suction Tank Suction Tank Suction Tank Suction BFUEL TANK ASSY End #1 Fuel Tank Suction Fuel Tank Suction Fuel Filter "OUT" Engine ROUP - 86329 End #1 Bulkhead "P" Agitator Valve "A" Agitator Valve "B" ROUP - 86334 End #1						
Part No. FUEL HOSES - 85363 Part No. 74716 CONTROL VALVE GI Part No. 85657-016 85658-011 85658-010 HYD OUTRIGGER GI Part No. 85659-010 85659-010	End #1 Tank Suction Tank Suction Tank Suction Bruel Tank Suction Bruel Tank Suction Fuel Tank Suction Fuel Tank Suction Fuel Filter "OUT" End #1 Bulkhead "P" Agitator Valve "A" Agitator Valve "A" O/R Valve "A" O/R Valve "A" O/R Valve "A" O/R Valve "A"						
Part No. FUEL HOSES - 85363 Part No. 74716 CONTROL VALVE GI Part No. 85657-016 85658-011 85658-011 85658-010 HYD OUTRIGGER GI Part No. 85659-010 85659-010 85659-010	End #1 Tank Suction Tank Suction Tank Suction Bruel Tank Suction Fuel Tank Suction Fuel Tank Suction Fuel Tank Suction Fuel Filter "OUT" End #1 Bulkhead "P" Agitator Valve "A" Agitator Valve "A" O/R Valve "A" O/R Valve "B"						
Part No. FUEL HOSES - 85363 Part No. 74716 CONTROL VALVE GI Part No. 85657-016 85658-011 85658-010 HYD OUTRIGGER GI Part No. 85659-010 85659-010 85659-010 85659-010	End #1 Tank Suction Tank Suction Tank Suction BFUEL TANK ASSY End #1 Fuel Tank Suction Fuel Tank Suction Fuel Filter "OUT" Engine ROUP - 86329 End #1 Bulkhead "P" Agitator Valve "A" Agitator Valve "B" ROUP - 86334 End #1 O/R Valve "A" O/R Valve Tube "A" O/R Valve Tube "A" O/R Valve Tube "B"						
Part No. FUEL HOSES - 85363 Part No. 74716 CONTROL VALVE GI Part No. 85657-016 85658-011 85658-011 85658-010 HYD OUTRIGGER GI Part No. 85659-010 85659-010 85659-010	End #1 Tank Suction Tank Suction Tank Suction BFUEL TANK ASSY End #1 Fuel Tank Suction Fuel Tank Suction Fuel Filter "OUT" Engine ROUP - 86329 End #1 Bulkhead "P" Agitator Valve "A" Agitator Valve "B" ROUP - 86334 End #1 O/R Valve "A" O/R Valve Tube "A" O/R Valve Tube "A" O/R Valve Tube "B"						



TRAILER MOUNTED PUMP MODEL *B20* CONTROL PANEL ELECTRICAL COMPONENTS (1 OF 2)

FIGURE 06 PAGE 06

SCMTC

Code	Description	Part No.	Qty.	Location	
	SWITCHES				
1S1	Key Switch		1	Control Panel	
2S2	Toggle Switch, Horn		1	Control Panel	
3S3	Toggle Switch, Local/Remote		1	Control Panel	
3S4	Toggle Switch, Pump On/Reverse		1	Control Panel	
3S5	Toggle Switch, Test A/B		1	Control Panel	
3S6	E-Stop Switch		1	Control Panel	
	Contact Block, 1NC for 3S6		1	Control Panel	
3S7	E-Stop Switch		1	Remote Control	
	Contact Block, 1NC for 3S7		1	Remote Control	
3S8	Toggle Switch, Horn		1	Remote Control	
3S9	Toggle Switch, Pump On/Reverse		1	Remote Control	
	RELAYS				
1K1	Relay, Engine Start	85348	1	Engine	
	LIGHTS				
1L1	Light, Green, Control On	85355	1	Control Panel	
1L2	Light, Red, Oil Temperature	73775	1	Control Panel	
1L3	Light, Red, Coolant Temperature	73775	1	Control Panel	
1L4	Light, Red, Oil Pressure	73775	1	Control Panel	
1L5	Light, Red, Alternator	73775	1	Control Panel	
	Bulb for 1L2, 1L3, 1L4, 1L5	72022	4	Control Panel	
2L6	Bulb, E-Stop	85344	1	Control Panel	
2L7	Light, Green, Local	85355	1	Control Panel	
3L8	Light, Yellow, Remote	85356	1	Control Panel	
3L9	Light, Green, Pump On	85355	1	Control Panel	
3L10	Light, Green, Reverse	85355	1	Control Panel	
3L11	Bulb, E-Stop	85344	1	Remote Control	
3L12	Light, Green, Pump On	85355	1	Remote Control	
	GAUGES				
1G1	Hour Meter	74240	1	Control Panel	
1G2	Tachometer	78687		Control Panel	
1G3	Coolant Temperature Gauge	78203		Control Panel	



TRAILER MOUNTED PUMP MODEL *B20* CONTROL PANEL ELECTRICAL COMPONENTS (2 OF 2)

SCMTC

FIGURE 06 PAGE 07


Code	Description	Part No.	Qty.	Location	
	511050				
	FUSES				
1F1	Fuse, 25A	800447	1	Control Panel	
1F2	Fuse, 20A	800448		Control Panel	
1F3	Fuse, 5A	90392	1	Control Panel	
2F4	Fuse, 10A	800449	1	Control Panel	
2F4	Fuse, 10A	800449	1	Control Panel	
2F6	Fuse, 5A	90392	1	Control Panel	
2F0	Fuse, 5A	90392	1	Control Panel	
	Fuse, 10A	800449		Control Panel	
2F8	Fuse Block, 8 Way	85354	1	Control Panel	
	Fuse block, o way	00004		Control Panel	
	SOLENOID VALVE COILS				
1Y1	Coil, Fuel Solenoid	Deutz	1	Engine	
1Y2	Coil, Accumulator Bypass	85700	1	S-Tube Manifold	
1Y3	Coil, S-Tube Bypass	85702	1	S-Tube Manifold	
1Y4	Coil, Agitator Bypass	73184	1	Hyd. Tank	
2Y5	Coil, Cylinder "B"	85692	1	S-Tube Manifold	
2Y6	Coil, Cylinder "A"	85692	1	S-Tube Manifold	
2Y7	Coil, S-Tube Shift "A"	85692	1	Pump Manifold	
2Y8	Coil, S-Tube Shift "B"	85692	1	Pump Manifold	
	Plugs for 1Y2 thru 2Y8	74597	7	Manifolds	
	MISCELLANEOUS				
2BB1	Black Box, Pump Control	85334	1	Control Box	
2BB2	Black Box, E-Stop Logic	85596	1	Control Box	
2P1	Proximity Switch, Cyl "B"	77998	1	Water Box	
2P2	Proximity Switch, Cyl "A"	77998	1	Water Box	
2H1	Horn	800347	1	Control Box	
3R1	Resistor, 100 Ohm	72777	1	Remote Control	
	CONNECTORS				
X1	Connector Insert, 24 Pin, Female	78696	1	Control Box	
X1	Connector Base	78697	1	Control Box	
X1	Connector Insert, 24 Pin, Male	78695		Harness	
X1	Connector Hood	800424	1	Harness	
X2	Terminal Block	72820	8	Control Box	
X3	Connector Insert, 10 Pin, Female	79963	1	Control Box	
X3	Connector Base	79965	1	Control Box	
X3	Connector Insert, 10 Pin, Male	79964	1	Remote Control	



TRAILER MOUNTED PUMPMODEL B20 CONTROL PANEL ELECTRICAL COMPONENTS

SCMTC

FIGURE 06 PAGE 09



REVISION:



TRAILER MOUNTED PUMP MODEL *B20* CABLE REMOTE CONTROL ELECTRICAL COMPONENTS

SCMTC

FIGURE 07 PAGE 10

CONTROL BOX PENDANT - CABLE REMOTE CONTROL UNIT - PN 87347-1

